



HPX® & HPX®-TA RUPTURE DISCS

HPX® INSERT, PRE-TORQUED & DOUBLE DISC HOLDERS

SANITRX HPX®, SANITRX HPX® II & SANITRX® LPX RUPTURE DISCS

SANITARY GASKETS, FITTINGS & CLAMPS







ALLAY SMOVING SFORWARD



ADVANCING TECHNOLOGY AND SAFETY... ONE INNOVATIVE DISC AT A TIME.

Built on years of research and development, the HPX and SANITRX® HPX Rupture Discs are high precision pressure relieving devices that protect personnel, equipment and the environment. The versatility of the HPX Product Family offers pressure protection for a wide range of applications in many processing industries, including: chemical, oil and gas, food, beverage, pharmaceutical, biotech, pulp and paper, power and more.

The HPX Product Family is the most advanced line of rupture discs available, incorporating proven performance in excess of five million* cycles, operating up to 95% of burst pressure, and offered in a wide range of burst pressures, materials and sizes. These features support reduced down time and lower maintenance costs, increasing the productivity of your facility!

*HPX® Rupture Discs were tested under laboratory conditions which may not reflect the end user's actual operating conditions. The cycle test validates that the rupture disc can operate in a pressure/vacuum operating condition. However, there are many other factors which can affect the rupture disc's performance, such as temperature variation, corrosion attack, etc. CDC recommends that a risk assessment be performed by customer/end user to consider their system operating conditions to determine the optimal service life for their rupture disc.

Versatility & Reliability

Whether you need a rupture disc to meet the most demanding application requirements or a rupture disc to economically meet the needs of a less demanding one, the HPX and SANITRX HPX Rupture Disc product family is the solution for you.

The HPX and SANITRX HPX product family of rupture discs are available in various sizes, materials, ratings, manufacturing ranges and operating ratios to meet the performance criteria demanded by your application requirements.

Designed for use in bolted flange or sanitary clamped installations, the HPX and SANITRX HPX Rupture Disc product family offer the following versatile features:

```
DISC SIZES // HPX: 1" through 12"; SANITRX HPX: 1" through 3"; SANITRX HPX II: 1½" through 4"

DISC MATERIALS // 316 and 316L Stainless Steel, Nickel, MONEL®, INCONEL®, HASTELLOY® C, Tantalum¹

BURST PRESSURES // 10 psig to 2000 psig [0,689 barg to 138 barg)

MANUFACTURING RANGE // Zero, -5% and -10%

OPERATING RATIO // Choice of 90% or 95% see Burst Pressure Rating Types on pages 6 & 7

SAFETY RATIO // 1 to 1 or less. If the rupture disc becomes damaged, it will relieve at or below the burst pressure DURABILITY // Design tested for 5 million cycles² from full vacuum to the maximum operating pressure DESIGN // Non-fragmenting, reverse acting, bubble-tight seal³
```

HOLDERS

- Carbon Steel, 316 SS, MONEL®, HASTELLOY® C materials
- Tantalum holder options and fluoropolymer coatings available for extra corrosion protection
- Insert, pre-torqued and double disc designs available
- ASME, DIN and JIS bolting classes

Reliability is assured through:

- Advanced product design
- Precise manufacturing technology
- Extensive testing performed during the manufacturing process and lot qualification
- Pre-shipment inspection
- Unique packaging designed to protect your rupture discs in shipment, storage and handling at your plant site
- Superior ability to operate in pressure-to-vacuum cycling applications

CODES, STANDARDS & APPROVALS

When specified, the HPX product family will be manufactured in accordance with:

- ASME Sect VIII, Sect III
- ASME BPE⁴
- Pressure Equipment Directive(PED)
- > ISO 4126-2
- China Manufacturing License
- ➤ GOST
- > KOSHA
- > 3A⁴

HPX PRODUCT FAMILY //

INDUSTRIAL SOLUTIONS







HPX RUPTURE DISCS

The HPX Rupture Disc is a semicircular scored reverse acting rupture disc that is ideal for liquid or gas/vapor applications.

Each lot of rupture discs is built to order per the specifications of each overpressure relief requirement in your plant. Each lot is then performance tested to provide reliable performance in your plant during normal operations and in overpressure conditions. Each HPX Rupture Disc is proof pressure-tested prior to shipment.

Optimum material thickness and manufacturing tooling design provide not only the full opening and accurate burst rating you expect, but also longer service life at higher operating-to-burst pressure ratios demanded by today's process industries.

Applications

Due to its high performance operating capabilities, range of burst ratings and materials of construction, the HPX Rupture Disc is the ideal product to use in plants where production includes batch processing runs where operating conditions and media may change frequently. The variability offered by HPX Rupture Discs makes future modifications to specifications easier to incorporate in change control procedures and without piping modifications.

The HPX Rupture Disc can be used in a wide range of applications in many different industries:

CHEMICAL // Reactors, Heat Exchangers, Chillers, Relief Valve Isolation

OIL & GAS // Distillation Columns, Separators, Coking Drums

PHARMACEUTICAL // Production Vessels, Blending and Milling Vessels

INDUSTRIAL GAS // Process Columns and Vessels, Storage and Transportation Tanks and Trailers

Optional Features

- Fluoropolymer liner is available for corrosion protection on the process side of the rupture disc.
- Fluoropolymer outlet protective cover available for corrosion protection on vent side of rupture disc/holder.
- Fluoropolymer coating available for corrosion protection on process and/or vent side of rupture disc.



- To optimize service life and rupture disc performance, Continental Disc Corporation manufactures and tests each HPX Rupture Disc order for compressible or incompressible relief conditions as required by your application. HPX Rupture Discs manufactured and tested only for compressible (gas/vapor) relief conditions may not function properly in an incompressible (liquid) application. Please state in your specifications and orders if a scenario exists for relief of incompressible media or if relief conditions exist only for compressible media.
- Ideal for liquid or gas/vapor applications.
- Available to be cleaned for Oxygen or Chlorine Service.

BURST PRESSURES //

This table shows burst pressures available at 72°F (22°C)

	NICKEL, MONEL®			316L SS, INEL®	HASTELLOY® C		
SIZE	MINIMUM	MAXIMUM	MINIMUM	MAXIMUM	MINIMUM	MAXIMUM	
	psig/ barg	psig/ barg	psig/ barg	psig/ barg	psig/ barg	psig/ barg	
1"	15	1100	15	1440	30	2000	
25 mm	1,03	75,9	1,03	99,3	2,07	138	
11/2"	10	990	10	1250	20	1800	
40 mm	0,689	68,3	0,689	86,2	1,38	124	
2"	10	935	10	1100	15	1440	
50 mm	0,689	64,5	0,689	75,9	1,03	99,3	
3"	10	925	10	1200	15	1200	
80 mm	0,689	63,8	0,689	82,8	1,03	82,8	
4"	10	715	10	920	15	1035	
100 mm	0,689	49,3	0,689	63,4	1,03	71,4	
6"	10	440	10	515	15	575	
150 mm	0,689	30,3	0,689	35,5	1,03	39,7	
8"	10	275	10	345	15	385	
200 mm	0,689	19,0	0,689	23,8	1,03	26,6	
10"	15	225	20	275	30	325	
250 mm	1,03	15,5	1,38	18,9	2,07	22,4	
12"	15	190	20	225	30	270	
300 mm	1,03	13,1	1,38	15,5	2,07	18,6	

MAXIMUM RECOMMENDED TEMPERATURE LIMITS

DISC MATERIAL	°F	°C
Nickel	800	427
MONEL®	800	427
316 SS/316L SS	900	482
HASTELLOY® C	900	482
INCONEL®	1000	538
Fluoropolymer Liner	500	260

Minimum and Maximum pressures are based upon the corresponding minimum and maximum of the manufacturing range at 72°F (22°C).



Fluoropolymer liners are available for: 1", 1.5" discs rated > 30 psig @ 72°F // 2" - 12" discs rated > 25 psig @ 72°F





The rupture discs in the following tables illustrate:

- Standard burst pressure rating types and ranges available
- The associated tolerances for the burst pressure rating
- > How to determine the maximum recommended operating pressure

Special ranges are available upon request.

Keep in mind:

- For compliance to ASME Section VIII, Division 1, the RATED rating type must be used
- For compliance with Pressure Equipment Directive (PED) (to carry the CE Mark) and the ISO 4126-2 standard, either the SPECIFIED or MIN/MAX rating type must be used



FOR MORE INFORMATION ON RATING TYPES, PLEASE SEE THE: BURST RATING TYPES DATASHEET



RA	RATED RUPTURE DISC RATING TYPE									
PRODUCT	RATED BURST PRESSURE	MANUFACTURING RANGE	BURST TOLERANCE AROUND RATED (MARKED) BURST PRESSURE	MAXIMUM RECOMMENDED OPERATING PRESSURE						
HPX-95 SANITRX HPX-95 SANITRX HPX II-95	above 40 psig above 2,76 barg		-5% / +5%	95% of Rated (Marked) Burst Pressure						
	up to and including 40 psig up to and including 2,76 barg	Zero	-2 psig / +2 psig -0,138 barg / +0,138 barg	95% of [Rated (Marked) Burst Pressure - 2 psig] 95% of [Rated (Marked) Burst Pressure - 0,138 barg]						
		Zero								
	above 50 psig above 3,45 barg	-5%		90% of Rated (Marked) Burst Pressure						
		-10%								
	above 40 up to and	Zero	-5% / +5%							
HPX-90 HPX-Ta	including 50 psig above 2,76 up to and	-2.5 psig -0,173 barg								
SANITRX HPX-90 SANITRX HPX II-90	including 3,45 barg	-5 psig -0,345 barg								
		Zero		90% of [Rated (Marked)						
	up to and including 40 psig up to and including 2,76 barg	-2.5 psig -0,173 barg	-2 psig / +2 psig -0,138 barg / +0,138 barg	Burst Pressure - 2 psig] 90% of [Rated (Marked)						
	2,70 bully	-5 psig -0,345 barg		Burst Pressure - 0,138 barg]						

Rating and Range is based on psig values, barg values are provided for reference

SPECIFIED RUPTURE DISC RATING TYPE MAXIMUM **EQUIVALENT** SPECIFIED BURST **PERFORMANCE** RECOMMENDED **PRODUCT** MANUFACTURING **PRESSURE TOLERANCE** OPERATING RANGE **PRESSURE** above 40 psig 100% of Min of -5% / +5% HPX-95 above 2,76 barg Performance Tolerance SANITRX HPX-95 Zero -2 psig /+ 2 psig -0,138 barg / + 0,138 barg SANITRX HPX II-95 up to and including 40 psig 95% of Min of up to and including 2,76 barg Performance Tolerance -5% / +5% Zero above 50 psig -9.75% / +5% -5% above 3,45 barg -14.5% / +5% -10% -5% / +5% Zero 95% of Min of (SPEC -2.5 psig) 0.95 -1 100% / +5% Performance Tolerance SPEC -2.5 psig above 40 up to and PEC -0,173 barg) 0.95 -0,173 barg HPX-90 including 50 psig 100% / +5% SPEC HPX-Ta above 2,76 up to and including 3,45 barg SANITRX HPX-90 (SPEC -5 psig) 0.95 -1) 100% / +5% SANITRX HPX II-90 -5 psig -0,345 barg 100% / +5% -2 psig /+2 psig Zero -0,138 barg / +0,138 barg up to and -4.5 psig / +2 psig -0,311 barg / +0,138 barg -2.5 psig including 40 psig 90% of Min of -0,173 barg Performance Tolerance including 2,76 barg -7 psig / +2 psig -0,483 barg / +0,138 barg -5 psig -0,345 barg

In table: SPEC = Specified Burst Pressure

Rating and Range is based on psig values, barg values are provided for reference

MIN/MAX RUPTURE DISC RATING TYPE								
PRODUCT	MAX BURST PRESSURE	MIN -		MAXIMUM RECOMMENDED OPERATING PRES- SURE				
HPX-95	above 42 psig above 2,90 barg	MAX / 1.05 x 0.95	-	100% of MIN Burst Pressure				
SANITRX HPX-95 SANITRX HPX II-95	up to and including 42 psig up to and including 2,90 barg	MAX - 4 psig MAX - 0,276 barg	Zero	95% of MIN Burst Pressure				
		MAX / 1.05 x 0.95	Zero	95% of MIN Burst Pressure				
	above 52.5 psig above 3,62 barg	MAX / 1.05 x 0.95 x 0.95	-5%					
		MAX / 1.05 x 0.9 x 0.95	-10%					
		MAX / 1.05 x 0.95	Zero					
HPX-90 HPX-Ta	above 42 up to and including 52.5 psig above 2,90 up to and	(MAX / 1.05 - 2.5 psig) 0.95 (MAX / 1,05 - 0,173 barg) 0,95	-2.5 psig -0,173 barg					
SANITRX HPX-90 SANITRX HPX II-90	including 3,62 barg	(MAX / 1.05 - 5 psig) 0.95 (MAX / 1,05 - 0,345 barg) 0,95	-5 psig -0,345 barg					
	up to and	MAX - 4 psig MAX - 0,276 barg	Zero					
	up to and including 42 psig up to and	MAX - 6.5 psig MAX - 0,449 barg	-2.5 psig -0,173 barg	90% of MIN Burst Pressure				
	including 2,90 barg	MAX - 9 psig MAX - 0,621 barg	-5 psig -0,345 barg					

In table: MAX = MAX Burst Pressure and MIN = MIN Burst Pressure Rating and Range is based on psig values, barg values are provided for reference

BURST PRESSURE RATINGS // HPX FAMILY





INDUSTRIAL HOLDERS //





INDUSTRIAL HPX HOLDERS

Our holders are designed to optimize flow, assure proper orientation of the HPX Rupture Disc in your piping system, provide a tight seal and prevent fragmentation of the rupture disc.

Features:

- Flow optimization of the HPX holder and rupture disc assembly is characterized by best-in-class certified K_R factors of 0.29 for gas/vapor relief or 0.38 for liquid relief for the Insert and HPX-PT Holders, and a K_{RGL} factor of 0.97 for gas/vapor/liquid relief for the Double Disc holder.
- Proper orientation of the rupture disc in the holder is assured by the three alignment pins in the holder inlet that properly align and orient the rupture disc in the holder. An optional J-Hook can be used to orient the holder in its mating flanges. The flow arrows on the holder and rupture disc tags confirm proper flow direction.
- A durable tapered sealing surface on the holder inlet that, along with proper installation and handling, provides a bubble-tight (no air bubbles detected with leak detection fluid) metal-to-metal seal between the holder inlet and rupture disc. Contact your sales representative for specific leak rate or leak testing requirements.
- The holder outlet bore incorporates an arcuate that provides a radiused hinge for the rupture disc petal to form around preventing fragmentation of the rupture disc.
- > 1"-8" HPX holders can be directly coupled with a safety relief valve. HPX-RH and HPX-PT-RH are not designed to be directly coupled with a safety relief valve. The 10" (250 mm) and 12" (300 mm) HPX holders require a spool piece when used under a safey relief valve. (For more details, see the HPX Installation Instructions on www.contdisc.com)
- The holder inlet protects the rupture disc dome during installation of the assembly into the piping system.
- As a standard, the holder will come with spiral groove facing per ASME BI6.5, which will provide a surface finish between 125 and 250 microinches (3,2 to 6,3 micrometers).

Additional Features:

Holder assemblies are made from standard materials including Carbon Steel, 316SS, HASTELLOY® C and MONEL®. Other materials are available on request.

HPX Rupture Disc insert holders are available for ASME, JIS or DIN class flanges as shown on the following table. Consult your sales representative for holders to fit other national or international standards or flange classes not shown.



HPX INSERT & HPX-RH (Reduced Height) INSERT HOLDER // Weights & Dimensions

	A.	CME		INI		II.C	HPX INSERT	HPX-RH	HPX INSERT	HPX-RH
NOMINAL SIZE	CLASS	OUTSIDE DIAMETER	CLASS	OUTSIDE DIAMETER		OUTSIDE DIAMETER	HOLDER HEIGHT	HOLDER HEIGHT	HOLDER WEIGHT	HOLDER WEIGHT
	450	(in/mm)		(mm)		(mm)	(in/mm)	(in/mm)	(lb/kg)	(lb/kg)
	150	2.50 / 63,5	10 / /0	10.0	10 / 00	10.0	1.80 / 45,7	1.47 / 37,3	2.0 / 0,9	1.5 / 0,7
1"	300 / 600	2.75 / 69,9	10 / 40	69,9	10 / 20 30 / 40	69,9 76,0	1.80 / 45,7 1.80 / 45,7	1.47 / 37,3	2.5 / 1,1	1.9 / 0,9 2.4 / 1,1
25 mm	900 / 1500	3.00 / 76,2			30 / 40	70,0	2.40 / 61,0	1.47 / 37,3	3.6 / 1,6	2.4 / 1,1
	700 / 1300	3.00 / 70,2	63 / 160	82,0			2.40 / 61,0		3.6 / 1,6	
	150	3.25 / 82,6	00 / 100	02,0			2.04 / 51,8	1.67 / 42,4	4.5 / 2,0	2.7 / 1,2
					10 / 20	86,0	2.04 / 51,8	1.67 / 42,4	4.9 / 2,2	3.0 / 1,4
11/2"	300 / 600	3.63 / 92,2	10 / 40	92,2			2.04 / 51,8	1.67 / 42,4	4.7 / 2,1	3.7 / 1,7
40 mm	900 / 1500	3.75 / 95,3					2.57 / 65,3	2.59 / 65,8	6.4 / 2,9	6.2 / 2,8
					30 / 40	97,0	2.04 / 51,8	1.67 / 42,4	5.0 / 2,3	4.2 / 1,9
			63 / 160	102,0			2.57 / 65,3		7.5 / 3,4	
	150	4.00 / 101,6			10 / 20	101,6	2.36 / 59,9	1.80 / 45,7	5.9 / <mark>2,7</mark>	4.0 / 1,8
2"	300 / 600	4.25 / 108,0	10 / 40	108,0			2.36 / 59,9	1.80 / 45,7	6.7 / 3,0	4.9 / 2,2
50 mm					30 / 40	111,0	2.36 / 59,9	1.80 / 45,7	7.2 / 3,3	5.3 / 2,4
			63	113,0			2.36 / 59,9	1.80 / 45,7	7.6 / 3,4	5.3 / 2,4
	900 / 1500	5.50 / 139,7					3.06 / 77,7	3.36 / 85,3	17 / 7,7	19 / 8,6
					10	132,0	3.21 / 81,5	2.19 / 55,6	11 / 5,0	9.0 / 4,1
3"	150	5.25 / 133,4			47.700	407.0	3.21 / 81,5	2.19 / 55,6	12 / 5,4	8.0 / 3,6
80 mm			10 / /0	1/0.0	16 / 20	137,0	3.21 / 81,5	2.19 / 55,6	16 / 7,3	8.3 / 3,8
	300 / 600	5 75 / 1// 1	10 / 40	142,0	30 / 40	1// 1	3.21 / 81,5 3.21 / 81,5	2.19 / 55,6	19 / 8,6	9.0 / 4,1
	300 / 600	5.75 / 146,1	63	146,1	10	146,1 156,0	3.21 / 81,5	2.19 / 55,6 2.90 / 73,6	21 / 9,5	11 / 5,0
			10 / 16	162,0	16 / 20	162,0	3.97 / 100,8	2.90 / 73,6	20 / 9,1	14 / 6,3
			25 / 40	168,0	30	168,0	3.97 / 100,8	2.90 / 73,6	23 / 10	16 / 7,3
4"	150	6.75 / 171,5	20 / 40	100,0	- 00	100,0	3.97 / 100,8	2.90 / 73,6	24 / 11	17 / 7,7
100 mm		0.707 171,0	63	173,0			4.09 / 103,9	2.707 70,0	25 / 11	17,7,7
	300	7.00 / 177,8		,			3.97 / 100,8	2.90 / 73,6	27 / 12	20 / 9,1
		. ,			40	180,1	3.97 / 100,8	. ,	28 / 13	. ,
	600	7.50 / 190,5					4.09 / 103,9	2.52 / 64,0	34 / 15	22 / 10
			10 / 16	217,0	10	217,0	5.64 / 143,3	3.64 / 92,5	41 / 19	28 / 13
	150	8.63 / 219,2					5.64 / 143,3	3.64 / 92,5	43 / <mark>20</mark>	28 / 13
6"			25 / 40	223,0			5.64 / 143,3	3.64 / 92,5	62 / <mark>28</mark>	30 / 14
150 mm					16 / 20	235,0	5.64 / 143,3	3.64 / 92,5	69 / 31	37 / 17
	300	9.75 / 247,7			30	247,7	5.64 / 143,3	3.64 / 92,5	85 / 39	45 / 20
					40	262,0	5.64 / 143,3	3.64 / 92,5	99 / 45	55 / 25
	600	10.38 / 263,7			4.0	0.47.0	5.64 / 143,3	3.08 / 78,2	101 / 46	48 / 22
			10/1/	070.0	10	267,0	7.26 / 184,4	3.77 / 95,8	65 / 30	37 / 17
	150	10.88 / 276,4	10 / 16	273,0			7.26 / 184,4 7.26 / 184,4	3.77 / 95,8	73 / 33 78 / 35	44 / 20
8"	130	10.00 / 2/0,4			16 / 20	280,0	7.26 / 184,4	3.77 / 95,8 3.77 / 95,8	89 / 40	47 / 21
200 mm			25	283,0	10 / 20	200,0	7.26 / 184,4	3.77 / 95,8	87 / 40	49 / 22
			40	290,0			7.26 / 184,4	3.77 / 95,8	97 / 44	54 / 25
	300	12.00 / 304,8					7.26 / 184,4	3.77 / 95,8	119 / 54	66/30
			10/16	329,0			6.12 / 155,4	,	75 / 34	
	150	13.25 / 336,6					6.12 / 155,4		89 / 40	
			25	340,0			6.12 / 155,4		96 / 44	
10"					16 / 20	353,0	6.12 / 155,4		112 / 51	
250 mm			40	352,0			6.12 / 155,4		113 / 51	
					30	357,0	6.12 / 155,4		120 / 54	
	300	14.13 / 358,9					6.12 / 155,4		123 / 56	
					40	377,0	6.12 / 155,4		150 / 68	
			25	400,0			7.12 / 181,8		150 / 68	
	450	4/00//=::			16 / 20	403,0	7.12 / 181,8		154 / 70	
12"	150	16.00 / 406,4	//	/48.0	00	/48.0	7.12 / 181,8		160 / 73	
300 mm	200	1/ 50 / /10 1	40	417,0	30	417,0	7.12 / 181,8		183 / 83	
	300	16.50 / 419,1			/ .0	/21 N	7.12 / 181,8		187 / 85	
					40	431,0	7.12 / 181,8		211 / 96	

HOLDERS //
HPX FAMILY

INDUSTRIAL





NOTE: Gauge taps and facing options could affect the holder height and weight.

INDUSTRIAL HOLDERS //

HPX-PT PRE-TORQUED HOLDER ASSEMBLY





HPX-PT® Pre-Torqued Holders incorporate high strength steel socket head cap screws to ensure accurate loading and sealing of the HPX® Rupture Disc. The HPX-PT holder allows the disc to be correctly fitted in the workshop using precise recommended torque levels prior to installation of the complete assembly between the flanges in the process system relief stream.

COMMON INSTALLATIONS

- Process equipment having glass or fluoropolymer lined flanges that cannot provide the compression required to seal the rupture disc in the holder
- Installations where the piping arrangement restricts access preventing correct torque loading of the flange fasteners
- Challenging processes requiring regular removal of the rupture disc and holder assembly for inspection
- Applications requiring leak testing of the rupture disc assembly prior to installation in the piping system

FEATURES

- Allows a precise torque load to be applied in the controlled environment of a workshop prior to installation
- Maintains precise loading of the rupture disc where poor flange alignment and gasket cold flow may be an issue
- Pre-torqued holder screws are protected with coating to prevent wear, sticking and galling of the screws, and provides corrosion resistance

NOTE: Pre-torqued holder designs may vary depending on bolting class and size.







HPX Rupture Disc in HPX-PT Holder

HPX-PT (PRE-TORQUED) HOLDER // Weights, Bolting Classes & Dimensions

SIZE		BOLTING CLASSES							OUTSIDE DIAMETER	HEIGHT	WEIGHT		
in mm	AS	ME		DI	N			J۱	S		in mm	in mm	lb kg
1" 25 mm	150	300/600		10/	40		10/2	0	3	0/40	3.63 92,2	1.80 45,7	3.3 1,5
1 1/2" 40 mm	150	300/600		10/	40		10/2	0	3	0/40	4.63 117,6	2.04 51,8	6.4 2,9
2" 50 mm	150	300/600		10/	40		10	10 16/20		30/40	5.25 133,4	2.36 59,9	9.3 4,2
3" 80 mm	150	300/600		10/	40		10	10 16/20		30/40	7.00 177,8	3.21 81,5	22 10
4" 100 mm	150	300	10,	/16	25/	/40	10	16/	'20	30/40	8.10 205,7	3.97 100,8	34 15
6" 150 mm	150	300	10,	/16	25/	/40	10	16/	'20	30/40	10.44 265,2	5.64 143,3	58 26
8" 200 mm	150	300	10	16	25	40	16/2	0	3	0/40	12.88 327,1	7.26 184,4	102 46
10" 250 mm	150	300		25/	40		10/16		3	0/40	15.50 393,7	6.12 155,4	127 58
12" 300 mm	150	300		25/	40		16/2	0	3	0/40	18.13 460,5	7.12 180,8	209 95

HPX-PT-RH (PRE-TORQUED/REDUCED HEIGHT) HOLDER // Weights, Bolting Classes & Dimensions

SIZE		BOLTING CLASSES								OUTSIDE DIAMETER	HEIGHT	WEIGHT	
in mm	AS	SME		D	IN			JI	S		in mm		lb kg
1" 25 mm	150	300/600		10,	/40		10/2	10/20		30/40	3.63 92,2	1.47 37,3	2.7 1,2
1 1/2" 40 mm	150	300/600		10,	/40		10/2	10/20		30/40	4.63 117,6	1.67 42,4	5.2 2,4
2" 50 mm	150	300/600		10,	/40		10	16/	'20	30/40	5.25 133,4	1.80 45,7	7.1 3,2
3" 80 mm	150	300/600		10,	/40		10	16/	'20	30/40	7.00 177,8	2.90 73,6	15 6,8
4" 100 mm	150	300	10,	/16	25,	/40	10	16/	'20	30/40	8.10 205,7	2.19 55,6	25 11
6" 150 mm	150	300	10,	/16	25,	/40	10	16/	'20	30/40	10.44 265,2	3.67 93,2	37 17
8" 200 mm	150	300	10	16	25	40	16/2	0	3	30/40	12.88 327,2	3.77 95,8	53 24

INDUSTRIAL HOLDERS //

PRE-TORQUED
HOLDER
ASSEMBLY &
HPX-RH
REDUCED HEIGHT
HOLDER





INDUSTRIAL HOLDERS //

HPX DOUBLE DISC HOLDER ASSEMBLY





An HPX® Double Disc Assembly consists of three holder components: an inlet, a mid-flange and an outlet piece, along with two rupture discs. The first of the two HPX Rupture Discs is located between the inlet and the mid-flange, and the second HPX Rupture Disc is between the mid-flange and outlet.

This assembly arrangement provides the solution to multiple applications without the need of a more complicated piping arrangement.

COMMON USES

Rupture Disc Leak Detection

A must with toxic or very valuable contents. Extremely corrosive conditions or damage could cause the process exposed rupture disc to leak. A pressure gauge in the midflange would indicate the leak, while a second rupture disc maintains the system leak free. The first rupture disc could then be changed out at an opportune time.

Actuated Rapid Opening Device

By pressurizing the space between the two rupture discs in an HPX Double Disc Assembly, one can obtain a quick opening device. Upon dumping the pressure between the two rupture discs, full open area is obtained within a few milliseconds. An HPX Double Disc Assembly, as a quick opening device, has been used in activating pressure systems, and to test systems for sudden pressure changes.

Elimination of Back Pressure

The second rupture disc withstands the system back pressure, isolating the first rupture disc. Any change in pressure differential across the first rupture disc induced by back pressure is eliminated and it will rupture at its rated burst pressure. The second rupture disc may be rated at a lower burst pressure to compensate for the maximum back pressure that may coincide with a burst condition.

Please consult your sales representative for more application specifications.

AVAILABLE HOLDER OPTION

A gauge tap is provided in the holder mid-flange...gauge taps in the holder inlet and outlet can be specified.



HPX DOUBLE DISC HOLDER // Weights & Dimensions

	AS	ME	D	IN	JIS		HPX DOUBLE	
NOMINAL SIZE	CLASS	OUTSIDE DIAMETER (in/mm)	CLASS	OUTSIDE DIAMETER (mm)	CLASS	OUTSIDE DIAMETER (mm)	DISC HOLDER HEIGHT (in/mm)	WEIGHT (lb/kg)
	150	2.50 / 63,5					3.92 / 99,5	4.5 / <mark>2,0</mark>
1"	300 / 600	2.75 / 69,9	10 / 40	69,9	10 / 20	69,9	3.92 / 99,5	5.0 / 2,3
25 mm					30 / 40	76,0	3.92 / 99,5	5.5 / <mark>2,5</mark>
	900 / 1500	3.00 / 76,2					4.52 / 114,8	6.1 / 2,8
	450	0.05.400.4	63 / 160	82,0			4.52 / 114,8	6.1 / 2,8
	150	3.25 / 82,6			10 / 00	0/.0	3.96 / 100,6	8.4 / 3,8
41/2	300 / 600	2/2/022	10 / /0	92,2	10 / 20	86,0	3.96 / 100,6	8.8 / 4,0
1½" 40 mm	900 / 1500	3.63 / 92,2 3.75 / 95,3	10 / 40	92,2			3.96 / 100,6 4.49 / 114,1	8.6 / 3,9
45 11111	700 / 1000	0.707 70,0			30 / 40	97,0	3.96 / 100,6	8.9 / 4,0
			63 / 160	102,0		,-	4.49 / 114,1	11 / 5,0
	150	4.00 / 101,6			10 / 20	101,6	4.84 / 122,9	12 / 5,4
	300 / 600	4.25 / 108,0	10 / 40	108,0			4.84 / 122,9	13 / 5,9
2" 50 mm					30 / 40	111,0	4.84 / 122,9	14 / 6,4
30 11111			63	113,0			4.84 / 122,9	14 / 6,4
	900 / 1500	5.50 / 139,7					5.54 / 140,7	23 / 10
					10	132,0	6.16 / 156,4	24 / 11
3"	150	5.25 / 133,4					6.16 / 156,4	25 / 11
80 mm					16 / 20	137,0	6.16 / 156,4	29 / 13
	000 / /00	F RF / 4 / / 4	10 / 40	142,0	00.1.10	4//4	6.16 / 156,4	32 / 15
	300 / 600	5.75 / 146,1	63	146,1	30 / 40	146,1	6.16 / 156,4	34 / 15
			10 / 16	162,0	10 16 / 20	156,0 162,0	7.42 / 188,4 7.42 / 188,4	39 / 18 42 / 19
			25 / 40	168,0	30	168,0	7.42 / 188,4	45 / 20
4"	150	6.75 / 171,5	20 / 40	100,0		100,0	7.42 / 188,4	46 / 21
100 mm		0.707 171,0	63	173,0			7.54 / 191,5	47 / 21
	300	7.00 / 177,8		,			7.42 / 188,4	49 / 22
					40	180,1	7.42 / 188,4	50 / 23
	600	7.50 / 190,5					7.54 / 191,5	56 / 25
			10 / 16	217,0	10	217,0	10.21 / 259,3	95 / 43
	150	8.63 / 219,2					10.21 / 259,3	97 / 44
6"			25 / 40	223,0			10.21 / 259,3	116 / 53
150 mm					16 / 20	235,0	10.21 / 259,3	123 / 56
	300	9.75 / 247,7			30	247,7	10.21 / 259,3	139 / 63
	/00	10.20 / 2/2 7			40	262,0	10.21 / 259,3	153 / 69
	600	10.38 / 263,7			10	247.0	10.21 / 259,3	155 / 70
			10 / 16	273,0	10	267,0	13.08 / 332,2 13.08 / 332,2	161 / 73 169 / 77
	150	10.88 / 276,4	107 10	270,0			13.08 / 332,2	174 / 79
8"					16 / 20	280,0	13.08 / 332,2	185 / 84
200 mm			25	283,0	·	,	13.08 / 332,2	183 / 83
			40	290,0			13.08 / 332,2	193 / 88
	300	12.00 / 304,8					13.08 / 332,2	215 / 98
	150	13.25 / 336,6					10.25 / 260,4	149 / 69
			25	340,0			10.25 / 260,4	160 / 73
10"					10 / 16	353,0	10.25 / 260,4	187 / 85
250 mm			40	352,0			10.25 / 260,4	189 / 86
	000	1/10/0500			30	357,0	10.25 / 260,4	200 / 90
	300	14,13 / 358,9			/0	277.0	10.25 / 260,4	205 / 94
			25	400,0	40	377,0	10.25 / 260,4	250 / 114
			20	400,0	16 / 20	403,0	11.87 / 301,5 11.87 / 301,5	251 / 114 257 / 117
12"	150	16.00 / 406,4			10 / 20	400,0	11.87 / 301,5	267 / 122
300 mm			40	417,0	30	417,0	11.87 / 301,5	306 / 139
	300	16.50 / 419,1	<u> </u>	.,-	<u> </u>	-,-	11.87 / 301,5	312 / 142
					40	431,0	11.87 / 301,5	352 / 160

NOTE: Gauge taps and facing options could affect the holder height and weight.

INDUSTRIAL HOLDERS //

HPX DOUBLE DISC HOLDER ASSEMBLY





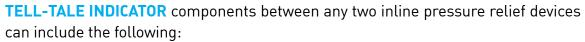




CORROSION RESISTANCE can be enhanced by fluoropolymer or Tantalum coating of the holder inlet, midflange and/or outlet, or the Tantalum lining of the holder inlet.

- The Tantalum coating utilizes the TANTALINE® process, which creates a pinhole-free, corrosion-resistant barrier of pure Tantalum metal. The Tantalum metal is grown into the substrate metal (typically, 316 stainless steel) and alloy bonded. As a result, typical modes of failure of traditional Tantalum coatings that are sprayed or dipped, such as delamination, chipping and spalling, are virtually non-existent.
- The Tantalum lining process utilizes Tantalum material, which is form-fitted to the wetted surfaces of a 316 SS HPX Rupture Disc holder inlet.

STUDS AND NUTS of the appropriate length to engage the HPX Insert Holder with an inlet and outlet flange are available in alloy steel^{1} or 316 SS^{2} materials.




- Gauge Taps in the Holder Outlet: 1/4", 3/8" and 1/2" threaded (tap size, location and type may impact holder height)
- Pipe Nipples and Tees, CS or SS: 1/4" or 1/2"
- Excess Flow Valve, 316 SS: 1/4" or 1/2"
- Gauges

JACKSCREWS, case hardened steel: 3 per set

EYEBOLTS, carbon steel

CLEANING FOR OXYGEN or CHLORINE SERVICE



¹ ASME SA-193-B7 studs, SA-194-2H nuts





² ASME SA-193-B8M Class 2 studs, SA-194-8M nuts

The HPX®-Ta Rupture Disc is a Tantalum semicircular scored reverse acting rupture disc designed specifically for use in highly corrosive media, such as bromine, chlorine, HCL, nitric acid or sulfuric acid. In certain concentrations, temperatures and moisture conditions, Tantalum is frequently the only suitable rupture disc material for the application. HPX holder corrosion resistance can be enhanced by Tantalum lining or coating of the holder components.

APPLICATIONS

- During the processing of dry chlorine, humidity can enter into the system while pulling a vacuum which increases the mixture of moisture with the chlorine that will corrode other rupture disc materials. To prevent an unplanned shut down for maintenance, the HPX-Ta Rupture Disc is recommended for corrosion resistance where other rupture disc materials are not suitable.
- The HPX-Ta Rupture Discs and HPX-PT (pre-torqued) Holders with Tantalum lining are used in applications where corrosive media is being processed in glass or protective lined vessels. This combination of full Tantalum corrosion protection on the process side of the rupture disc assembly provides the compression required to seal the rupture disc in the holder, which also provides a high level of corrosion resistance and ensures proper installation of the rupture disc assembly.
- The HPX-Ta Rupture Disc with a Tantalum outlet ring which mates with an HPX holder with Tantalum coating on the holder inlet and outlet, provides complete corrosion resistance.

FEATURES

- Compatible with: HPX Insert, HPX-RH (reduced height) HPX-PT (pre-torqued) HPX-PT-RH (reduced height) **HPX Double Disc Holders**
- Sizes available: 1" – 12" (25mm to 300mm)
- 316 SS standard outlet ring material, HASTELLOY® C, Tantalum and other materials available upon request
- Cyclic durability designed for a minimum of 1,000 cycles from full vacuum to the maximum recommended operating ratio
- In compliance with the Dodd-Frank Act, our Tantalum is procured from conflict-free smelters

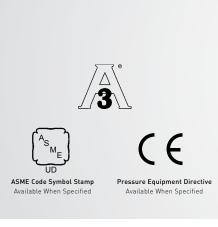
















SANITRX HPX & SANITRX HPX II RUPTURE DISCS

SANITRX HPX & SANITRX HPX II Rupture Discs are semicircular scored reverse acting rupture discs designed specifically for the pharmaceutical, biotech, food and beverage industries. These rupture discs are available to fit between industry standard sanitary ferrules, NA-CONNECT® flanges or SANITRX fittings.

SANITRX HPX & SANITRX HPX II Rupture Discs are shipped in sanitary, environmentally friendly, non-toxic packaging.

Applications

The SANITRX HPX & SANITRX HPX II Rupture Discs can be used in a wide range of sanitary and hygienic applications throughout pharmaceutical, biotech, food, and beverage facilities. The following list is only a small sample of the many ways in which this outstanding rupture disc can be used:

AUTOCLAVES

BIOREACTORS

CLEAN STEAM PIPING

PROCESS VESSELS

HEAT EXCHANGERS

FILTERS

STORAGE & TRANSPORT VESSELS

MIXING, DRYING, GRANULATING EQUIPMENT

WFI VESSELS & PIPING

LYOPHILIZERS (FREEZE DRYING)

CIP & SIP SKIDS AND PIPING

FERMENTERS

Features

- To optimize service life and rupture disc performance, Continental Disc Corporation manufactures and tests each SANITRX HPX and SANITRX HPX II Rupture Disc order for compressible or incompressible relief conditions as required by your application. SANITRX HPX and SANITRX HPX II Rupture Discs manufactured and tested only for compressible (gas/vapor) relief conditions may not function properly in an incompressible (liquid) application. Please state in your specifications and orders if a scenario exists for relief of incompressible media or if relief conditions exist only for compressible media.
- Ideal for liquid or gas/vapor applications.
- The SANITRX HPX is also available with a horizontal tag option.



- Optional fluoropolymer coating is available for corrosion protection on the process and/or vent side of the rupture disc.
- **Electropolished surface finishes** are available as an option.
- ASME Code Section VIII, Division 1 compliant. National Board Certified K_p flow K_{RG} (gas) = 1.13 and K_{RL} (liquid) = 1.60 for **SANITRX HPX** resistance values: K_{RG} (gas) = 1.60 and K_{RI} (liquid) = 1.88 for **SANITRX HPX II**
- For rating, range and tolerance information, please see pages 6-7.

SANITRX HPX BURST PRESSURES //

The following table shows burst pressures available at 72°F [22°C] The following table shows burst pressures available at 72°F [22°C]

	316 SS /	316L SS	HASTELLOY® C			
SIZE	мінімим	MAXIMUM	мінімим	MAXIMUM		
	psig / barg	psig / barg	psig / barg	psig / barg		
1"	25	250	30	250		
25 mm	1,72	17,2	2,07	17,2		
11/2"	10	200	20	200		
40 mm	0,689	13,8	1,38	13,8		
2"	10	150	15	150		
50 mm	0,689	10,3	1,03	10,3		
3"	10	100	15	100		
80 mm	0,689	6,89	1,03	6,89		

Minimum and Maximum pressures are based upon the corresponding minimum and	
maximum of the manufacturing range at 72°F (22°C).	

	316 SS /	316L SS	HASTELLOY® C			
SIZE	MINIMUM	MAXIMUM	MINIMUM	MAXIMUM		
	psig / barg	psig / barg	psig / barg	psig / barg		
11/2"	200	500	200	500		
40 mm	13,8	34,5	13,8	34,5		
2"	150	450	150	450		
50 mm	10,3	31,0	10,3	31,0		
3"	100	175	100	175		
80 mm	6,89	12,1	6,89	12,1		
4"	10	100	10	100		
100 mm	0,689	6,89	0,689	6,89		

Minimum and Maximum pressures are based upon the corresponding minimum and maximum of the manufacturing range at 72°F (22°C



FOR EVEN LOWER PRESSURES, SEE THE SANITRX LPX DATASHEET

SANITARY ACCESSORIES //





GASKETS

Standard gaskets are designed for use in industry standard ferrules, SANITRX flat face fittings and NovAseptic NA-CONNECT® Flanges. Replacement slotted gaskets are available upon request. Slotted gaskets of the same material and seat type as the original should be used to maintain the original specifications as shown on the rupture disc tag.

Gasket materials shown in the Gasket Materials and Temperatures table (see below) have been tested and are compliant with USP Class VI, Section <88> Biological Reactivity Tests, "In Vivo". PTFE fluoropolymer gaskets are compliant with FDA CFR Title 21, 177.1550. Materials other than PTFE fluoropolymer and steel reinforced PTFE fluoropolymer shown in the Gasket Materials and Temperatures table are compliant with FDA CFR Title 21, 177.2600. All of these gaskets are free of animal and human derivatives, polishing compounds and release agents.

GASKET MATERIALS & TEMPERATURES //

The following gasket materials are readily available. Other materials available upon request.

GASKET MATERIALS	COMPLIANT	USP CLASS VI COMPLIANT	SERVICE TEMPERATURES				RECOMMENDED FOR USE WITH:		
GASRET MATERIALS	FDA CON		MINI °F	MUM °C	MAXI °F	MUM °C	SANITARY FITTING CLAMP	MBC® CLAMP	NA-CONNECT® HOLDER
Peroxide Cured Silicone	✓	✓	-80	-62	450	232	✓	✓	✓
Platinum Cured Silicone	✓	✓	-80	-62	350	177	✓	✓	✓
White VITON®	✓	✓	-20	-29	400	204	✓	✓	✓
Black VITON®	✓	✓	-20	-29	400	204	✓	✓	✓
White EPDM	✓	✓	-55	-48	275	135	✓	✓	✓
Black EPDM	✓	✓	-55	-48	300	149	✓	✓	✓
PTFE Fluoropolymer	✓	✓	-40	-40	450	232		✓	✓
Steel Reinforced PTFE Fluoropolymer	✓	✓	-20	-29	450	232		✓	

REPLACEMENT GASKETS

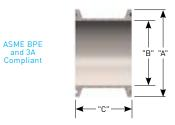
Sanitary slotted replacement gaskets are available for flat face SANITRX (SF) and industry standard (IS) seat types. When replacing gaskets, care must be taken when removing the original gasket, installing the replacement gasket and use of a gasket of the same material and seat type.



FITTINGS

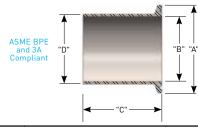
Continental Disc Corporation offers ASME BPE and 3A compliant grooved fittings designed for use with the SANITRX HPX Rupture Disc product family.

SPOOL PIECE



	DI	MENSION	WEIGHT		
NOMINAL SIZE	"A" in mm	"B"	"C"	lb kg	PART NUMBER
1"	1.98	0.85	1.63	0.41	433480050
25 mm	50,3	21,6	41,4	0,19	433480050
1 1/2"	1.98	1.36	1.63	0.24	433560050
40 mm	50,3	34,5	41,4	0,11	433360030
2"	2.52	1.86	1.63	0.33	433600050
50 mm	64,0	47,2	41,4	0,15	433600000
3"	3.58	2.86	2.25	0.64	433620050
80 mm	90,9	72,6	57,2	0,29	433020030
4"	4.68	3.81	2.25	1.09	433700050
100 mm	119	96,8	57,2	0,49	433700000

BUTT WELD FERRULE



NOVINIAL		DIMEN	ISIONS	WEIGHT	2427		
NOMINAL SIZE	"A" in mm	"B"	"C"	"D" in mm	lb kg	PART NUMBER	
1"	1.98	0.87	1.75	1.00	0.23	434480050	
25 mm	50,3	22,1	44,5	25,4	0,10	434480050	
1 1/2"	1.98	1.37	1.75	1.50	0.21	434560050	
40 mm	50,3	34,8	44,5	38,1	0,095	434360030	
2"	2.52	1.87	2.25	2.00	0.34	/2//00050	
50 mm	64,0	47,5	57,2	50,8	0,15	434600050	
3"	3.58	2.87	2.25	3.00	0.53	434620050	
80 mm	90,9	72,9	57,2	76,2	0,24	434620030	
4"	4.68	3.83	2.25	4.00	0.90	434700050	
100 mm	119	97,3	57,2	102	0,41	434/00050	

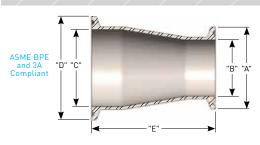
SANITARY ACCESSORIES //

FITTINGS





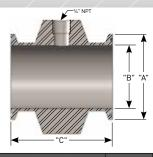
CONCENTRIC REDUCER



		DI	MENSIO	WEIGHT	2127		
NOMINAL SIZE	"A"	"B"	"C"	"D"	"E"	lb kg	PART NUMBER
1 ½" x 1" 40 mm x 25 mm	1.98	0.86	1.36	1.98	3.00	0.40	
	50,3	21,8	34,5	50,3	76,2	0,18	435560050
2"x 1 ½"	1.98	1.36	1.86	2.52	3.00	0.45	
50 mm x 40 mm	50,3	34,5	47,2	64,0	76,2	0,20	435600050
3" x 2"	2.52	1.86	2.86	3.58	5.00	1.00	
80 mm x 50 mm	64,0	47,2	72,6	90,9	127	0,45	435620050
4" x 3"	3.58	2.86	3.81	4.68	5.13	1.69	
100 mm x 80 mm	90,9	72,6	96,8	119	130	0,77	435700050

NOTE: When using concentric reducers, assure restriction of flow through the reducer is taken into consideration.

SPOOL PIECE WITH GAUGE TAP



NOMINAL	DI	MENSIO	NS	WEIGHT	DADT
NOMINAL SIZE	"A" in mm	"B"	"C"	lb kg	PART NUMBER
1"	1.98	0.86	3.00	2.84	436483250
25 mm	50,3	21,8	76,2	1,29	436463230
1 ½" 40 mm	1.98	1.36	3.00	2.01	436563250
	50,3	34,5	76,2	0,91	436363230
2"	2.51	1.86	3.00	2.54	436603250
50 mm	63,8	47,2	76,2	1,15	436603230
3"	3.58	2.86	3.00	3.59	436623250
80 mm	90,9	72,6	76,2	1,63	
4"	4.68	3.81	3.00	4.87	/2/702250
100 mm	119	96,8	76,2	2,21	436703250

NA-CONNECT® FLANGES

Sanitary rupture discs also specifically fits within the sanitary clamping design of the NovAseptic NA-CONNECT® flanges. This flush-mount holder is becoming increasingly popular in sanitary processing industries because it allows installation of the rupture disc directly against the wall of the vessel to allow for easy cleaning and sterilization.

SANITARY ACCESSORIES // MBC™ Clamps





CLAMPS

The SANITRX HPX Rupture Disc product family is designed for installation directly between sanitary tube 0.D. connections secured in place with a heavy-duty clamp, such as the Continental Disc MBC™ (Multi-Bolt Clamp) or a Sanitary Fitting Clamp.

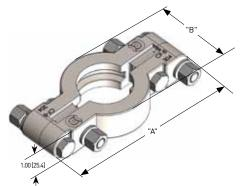
MBC™ Multi-Bolt Clamp

The MBC is a highly durable sanitary clamping device for securing vessel and piping connections in pharmaceutical, biotech, food, beverage, fine chemical, and other sanitary type environments. The multi-bolt clamp design features four stainless steel bolts and nuts securing a two-piece, cast stainless steel body. This sturdy clamp yields the ultimate in connection integrity, providing a dependable, sure-hold for system fittings and components. An opposed multi-bolt pattern, utilizing four bolts, ensures reliable performance and safeguards your system and personnel from possible damage that could result from the failure and release of a clamp relying on only one or two fasteners. The clamp permits installation of the SANITRX HPX Rupture Disc product family, which feature the innovative, attached 3-dimensional flow tag extending beyond the assembly for easy identification of proper rupture disc orientation.

FEATURES

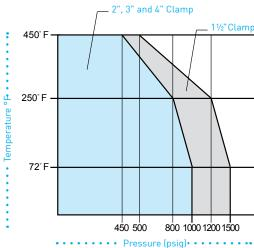
- Solid, cast stainless steel body with multi-bolt pattern for durability and performance under higher pressures and temperatures.
- Bolts, nuts, and lock washers of corrosion resistant 304 SS construction.
- Available in 1" through 4" sizes
- Depending upon size and limitations of complementary components, the clamp can be installed on systems operating at pressures up to 1500 psig (103 barg) or at temperatures up to 450°F (232°C).

MBC SPECIFICATIONS



NOMINAL	DIMENSIONS		WEIGHT	CLAMP MAXIMUM OPERATING PRESSURE		PART	
SIZE	"A" in mm	"B" in mm	lbs kg	@ 70°F psig barg	@ 450°F psig barg	NUMBER	
*11/2"	5.61	2.71	2.0	1500	500	568560051	
40 mm	142	68,8	0,91	103	34,5		
2"	6.11	3.25	2.4	1000	450	568600051	
50 mm	155	82,6	1,09	68,9	31,0	300000031	
3"	7.12	4.34	3.1	1000	450	568620051	
80 mm	181	110	1,41	68,9	31,0	300020031	
4"	8.11	5.45	3.4	1000	450	568700051	
100 mm	206	138	1,54	68,9	31,0	300700031	

MBC clamps, in the size noted, are usable at pressures and temperatures below the appropriate curve



WARNING: The MBC™ tables and charts represent the maximum pressure and temperature ratings. Standard sanitary gaskets and fittings may not be designed to withstand the maximum pressure and temperature stated. It is the responsibility of the user to verify the maximum pressure and temperature rating of the gaskets, fittings and rupture discs.

^{*} Use 1 ½" (40mm) clamp for 1" (25mm) connection

SANITARY FITTING CLAMP SPECIFICATIONS

Clamps are quick-release, easy to change and allow space for the tag extension to pass through the clamp adjacent to the hinge.



	WEIGHT	CLAMP			
NOMINAL SIZE	lbs kg	@ 70°F psig barg	@ 250°F psig barg	PART NUMBER	
*11/2"	0.62	500	300	013560051	
40 mm	0,28	34,5	20,7	013300031	
2"	0.73	450	300	013600051	
50 mm	0,33	31,0	20,7	013000031	
3"	1.0	350	195	013620051	
80 mm	0,45	24,1	13,4	013020031	
4"	1.1	300	150	013700051	
100 mm	0,50	20,7	10,3	013700031	

* Use 1 1/2" (40mm) clamp for 1" (25mm) connection

ASME BPE STANDARD

This standard provides requirements applicable to the design of equipment used in the biotech, pharmaceutical and personal care industries including aspects related to sterility and cleanability, materials of construction, dimensions and tolerances, surface finish, material joining and seals.

The standard applies to components in contact with the product, raw materials or intermediates. Systems that are a critical part of the manufacturing process such as water for injection (WFI), clean steam, filtration and intermediate storage may also abide by this standard.

The SANITRX HPX Rupture Disc product family is in compliance with the essential criteria of the ASME BPE standard as follows:

- CIP and SIP cleanable
- > Withstands temperatures of 130°C where steam sterilization is required
- The standard surface finish meets SF1 (20 Ra microinch) for the SANITRX HPX Rupture Disc product family & the internal surfaces of the ASME BPE compliant sanitary fittings
- The SANITRX HPX Rupture Disc product family gaskets in the *Gasket Materials* and *Temperatures* table (see page 18) meet ASME BPE requirements, including full traceability and prohibition of animal derivatives
- Rupture discs and fittings are usually, as a standard, made out of 316L SS material; alternates are available if specified by users
- > Fully traceable materials
- Fittings are marked and packaged in accordance with ASME BPE
- USP Class VI certified gaskets meet all ASME BPE requirements including full traceability and prohibition of animal derivatives

SANITARY PACKAGING

The SANITRX HPX product family of rupture discs are shipped in sanitary, non-toxic environmentally-friendly packaging. Benefits include:

- Plastic packaging eliminates direct contact of the rupture disc with open cell material, such as cardboard or foam, which can carry contaminants or leave particles on the rupture disc.
- Clear packaging provides visibility of the rupture disc tag allowing verification of the rupture disc specification without removal from the package.
- The plastic package and cardboard carton are recyclable materials.
- Combined with the vertical tag, the new plastic packaging provides a compact, space saving container for the rupture disc.







SANITARY FITTINGS, CLAMP & RUPTURE DISC

RELATED PRODUCTS // INDUSTRIAL & SANITARY





ALARM MONITORS





BDI-FLX® BURST DISC SENSOR SYSTEM

B.D.I.® ALARM SYSTEM

Continental Disc Corporation provides two systems for monitoring the burst of a rupture disc, the BDI-FLX® Burst Disc Sensor System and the B.D.I.® Alarm System. Common features include:

- Detects venting, provides instantaneous notification of the bursting of a rupture disc.
- Signals emergency equipment, control room and/or operating personnel to alter or stop a process.
- Can be combined with a CDC Alarm Monitor to protect equipment, lives and the environment.

The BDI-FLX® Burst Disc Sensor System provides many benefits, which include:

- Allows direct interface to PLC's, DCS (Distributed Control System), alarm monitors or isolating barriers and can provide dry contacts for industrial controls.
- Improved durability:
 - The conductive element is fully encapsulated in corrosive resistant polyimide film
 - The advanced technologies of the sensor strip minimize the risk of damage due to excessive stress beyond recommended bolting load
 - The alignment ring provides a rigid support for the new sensor cable, minimizing cable strain
- Modernized output cable connectors in accordance with IEC 61076-2-101. IP67 rated M12 connector.



FOR MORE INFORMATION ON OUR BDI-FLX® BURST DISC SENSOR SYSTEM, PLEASE SEE THE: BDI-FLX® BURST DISC SENSOR SYSTEM DATASHEET

The B.D.I.® Alarm System provides many benefits, which include:

- Expanded availability in sizes up to 36" (900mm)
- Available as integral design to many rupture disc and vent panel products



FOR MORE INFORMATION ON OUR B.D.I. ALARM SYSTEM, PLEASE SEE THE:
B.D.I.® ALARM SYSTEM DATASHEET

ENVIRO GUARD® Pipe End Cover

Provide protection of piping, rupture discs, and safety relief valves from unwanted for eign material, rain, insects and/or birds by specifying and installing a ENVIRO GUARD pipe end cover. The ENVIRO GUARD pipe end cover is fabricated from a tough PTFE coated/impregnated fiberglass material suitable for use in harsh environments and temperatures up to 500° F (260° C).



FOR MORE INFORMATION ON OUR ENVIRO GUARD PIPE END COVER, PLEASE SEE THE: ENVIRO GUARD PIPE END COVERS DATASHEET

HPX RUPTURE DISCS PRESSURE RELIEF VALVES

ISOLATION FROM LEAKAGE

Pressure Relief Valves (PRV) can be a significant source of media leakage and emissions. Due to continually tightening government emission standards, small leaks can be more than troublesome...they can be expensive. By isolating the inlet of a PRV with an HPX® Rupture Disc, a positive seal is established to minimize leakage and reduce fugitive emissions that can escape up through the valve seat.

ISOLATION FROM CORROSION

Depending upon the corrosive nature of an application's process media, maintaining equipment for long-term service can be expensive due to the costs of exotic materials for PRV components or frequent changeouts caused by equipment deterioration. Isolating a PRV with an HPX® Rupture Disc minimizes corrosive effects by preventing continual contact between the PRV's wetted parts and the system media.

ADVANTAGES

- > When in use, HPX® Rupture Discs provide a superior process seal reducing fugitive emissions
- PRV's reclose after an overpressure event, saving process media and allowing operation to continue until the HPX® Rupture Disc can be replaced
- The HPX® Rupture Disc is available in a variety of materials, including Monel®, Hastelloy® C and Tantalum, which allows for the use of less expensive valve materials

A COMPAR	ISON OF OPTI	in sizes 1"-12" (25mm-300mm)	
	PRESSURE RELIEF VALVE	RUPTURE DISC	PRESSURE RELIEF VALVE RUPTURE DISC
BUBBLE TIGHT*	No	Yes	Yes
COST	High	Low	Medium
MAINTENANCE	High	Low	Medium
ADJUSTABLE	Yes	Fixed Setting	Yes
RECLOSABLE	Yes	No	Yes
REUSABLE	Yes	No	Valve is Reusable Rupture Disc Is Not











PERFORMANCE UNDER PRESSURE®

NOTE: Product parameters are based on United States customary units. Values in metric are provided for reference only.

HASTELLOY® is a registered trademark of Haynes International // INCONEL® & MONEL® are registered trademarks of the Inco family of companies // NA CONNECT® is a registered trademark of Millipore AB TANTALINE® is a registered trademark of Tantalum Technologies A/S Corporation // VITON® is a registered trademark of E.I. du Pont de Nemours & Company used under license





HEADQUARTERS //

3160 W. Heartland Drive Liberty, MO 64068 USA Ph (816) 792 1500 | Fax (816) 792 2277 sales@contdisc.com

contdisc.com

THE NETHERLANDS

Room 1312, Tower B, COFCO Plaza
No. 8 JianGuoMenNei Avenue
Beijing (10005), P.R. China
Ph +(86) 10 522 4885 | Fax +(86) 10 6522 2885
cdcchina@contdisc.com

423/P/11, Mahagujarat Industrial Estate, Moraiya, Sarkhej-Bavla Road, Ahmedabad (GJ) 382213 INDIA Ph +[91] 2717 619 333 | Fax +[91] 2717 619 345 gcmpl@contdisc.com